51X SIXONE 2018 WORKBOOK

20

N





WE'VE GOT GOALS!

Iconic protection brand SIXSIXONE sits within the newly formed Bravo Sports Bike Division. Taking advantage of the restructured sales network, top level global infrastructure and renewed drive to dominate the bike protection market.

"Number one protection brand for mountain bikers"

With revitalised graphics and a brand new lightweight full face helmet we're rolling into a new season stacked full of enthusiasm..! Scope our 2018 product lineup here...







RESET HELMET





RESET HELMET Evolution of a classic.

A future industry staple, the 661 Reset Full Face helmet has been carefully crafted and developed from the ground up to become the highlight of the 2018 661 range.

Recognisable from any angle, the all new Reset has been created with bold, dramatic features, agressive angles and strong lead lines while maintaining core ventilation and maxium protection to offer riders a performance, lightweight helmet at an affordable price point.

The Reset features 10+ ventilation ports, enlarged eyeport and specific goggle fitment. The end result of working closely with our Product team, Sponsored Athletes, and Sales force to truly deliver the next step of progression for 661 in the full face helmet market.

Designed as a "Lightweight" Helmet... We've refused to tag the Reset with a specific genre, Its versatility to perform for all disciplines a modern rider tackles sets the Reset apart from the rest.

With comfort and fit a priority we outlined a comprehensive size range covering 7 shell sizes from XXS to XXL.

Start at the beginning, Reset and Send it.

RESET HELMET

Super Lightweight ABS shell Large angular vents increase cold air intake and heat exhaust flow through Large sculpted eyeport for great vision and goggle fitment Complies to standards: CPSC, CE: 1078, AS/ NZS 2064 Sizes XXS-XXL



SIXSIXONE

51X SIXONE





"The New Reset full-face doesn't just look good, it's a bargain too. Considering it'll set you back just £75 it's impressive to see that SixSixOne are offering it in seven sizes from XXS to XXL. There are 10 Vents to help cool things down. It's secured with our preferred double D-ring closure and it comes in four colours." MBUK Magazine - 2018's Most Wanted - November Issue 2017.

HELMETS






NEW TUNDRA WHITE



RESET HELMET

- ·Super Lightweight ABS shell
- Large angular vents increase cold air intake and heat exhaust flow through
- Large sculpted eyeport for great vision and goggle fitment
- Complies to standards: CPSC, CE: 1078, AS/ NZS 2064
- Sizes XXS-XXL





51X SIXONE



EVOAM HELMETS:

- Contego EPS material
- Fidlock closure system
- Light and well-ventilated design through in-molded construction with 15 vents
- $\mbox{`Secure}$ and micro-adjustable with the 360 $\mbox{`Boa}\mbox{`Boa}\mbox{`Bit}$ System
- Additional protection through extended rear shell coverage
- Precise fit for all with 3 shell sizes
- Plush interior liner made with antimicrobial fabric
- Sizes XS/S, M/L, XL-XXL

EVO AM HELMET

We chose the best retention system on the planet, the BOA FS360. The original leader in microadjustability and customization to be sure our helmet 'fit' is the best on the market. With a lifetime warranty on the entire BOA System you are Dialed In For Life.

In place of standard EPS foam liners we substituted Contego EPS Foam. Contego Foam is superior to EPS foam with far greater impact absorption. In laboratory testing Contego has been shown to decrease energy transmitted during an impact.

The most common type of impact that occurs during a crash is an angular impact. During an angular impact, a rider's brain is subjected to strains caused by rotational acceleration. MIPS (Multidirectional Impact Protection System) is a thin liner placed inside the helmet between the shell and the comfort liner. This liner acts similarly to the fluid in your skull and works to reduce the acceleration of your brain.









XS/S



M/L



XL/XXL

ALL DAY LONG COMFORT

- + Three independent shell sizes for best fit depending on head shape
- and size
- + MIPS option in all sizes and colors, (Multidirectional Impact Protection System).





EVOAM PATROL HELMETS:

- New helmet offering at the Recon price point
- 3 separate shell sizes XS/SM, MD/LG, XL/XXL
- BOA fit system for micro-adjustment
- Adjustable visor
- Extended coverage on rear for aggressive trail riders
- Removable microbial liner with increased coverage provides for improved fit and less pressure points.
- 15 oversized ventilation ports
- Available with and without MIPS
- Sizes XS/S, M/L, XL-XXL











HELMETS







M/L

XL/XXL

XS/S

ALL DAY LONG COMFORT

- + Three independent shell sizes for best fit depending on head shape and size
- + MIPS option in all sizes and colors, (Multidirectional
- Impact Protection System).



SIX SIXONE



RECONSCOUT HELMETS:

- All day comfort with super light in-molded construction
- Extreme venting and weight reduction with multiple vents
- Excellent protection with extended drop at rear
- Precise fit with an adjustable retention system
- Complies to standards: CPSC, CE: 1078, AS/NZS 2063
- Sizes S/M, L/XL



HELMETS



NEW MATTE GRAY

RECON SCOUT HELMET





ASH MULLANE & HABY-BLU CANN MULLANE "661 Real Riders - Madeira 17"

51X SIXONE



EVOLS JACKET:

- Removable D30 in the shoulder, elbow and hip meeting CE 1621:1 standards
- Back D30 meeting CE 1621:2 standard with pocket doubling as a hydration holder with hose routing.
- Wide neck opening, raised stomach panel, generous under arm cutouts, elbow openings and full zipper all contribute to comfort while in the riding position
- Elbow strap to hold protection in place while riding and at impact
- PADLOCK connection system attaches to your Evo shorts to keep jacket from riding up
- ·Laminated EVA in chest and hip areas moves with you
- Back storage pockets to stash your nutrition, small tool or key
- Sizes S-XL





BLACK

EVOSS JACKET:

- Removable D30 in the shoulder and hip meeting CE 1621:1 standards
- Back D30 meeting CE 1621:2 standard with pocket doubling as a hydration holder with hose routing.
- Wide neck opening, raised stomach panel, generous under arm cutouts, and full zipper all contribute to comfort while in the riding position
- PADLOCK connection system attaches to your Evo and Rage elbow pads and Evo shorts to keep jacket from riding up
- , Laminated EVA in chest and hip areas moves with you
- Back storage pockets to stash your nutrition, small tool or key
- Sizes S-XL







EVO SHORT:

- Removable D30 hip pads for CE 1621:1 protection
- Comfortable lycra construction with laminated EVA foam for thigh and coccyx protection and articulation while pedaling

- Premium moisture managing gel chamois (chamois version)
- Silicon printing to keep leg openings from creeping
- PADLOCK connection system attaches to Evo Jackets and Evo/Rage/Recon knee pads
- Available with / without Chamois
- Sizes S-XL



51XS1XONE

RAGEKNEEPADS An Enduro pad built from our World Championship winning Downhill kneepad

The Rage kneepad was developed parallel to the Downhill Rage Hard kneepad. The chassis, side protection and the knee cap protection are the same, with the exception of the plastic outer knee cap.

Designed to be used for Enduro racing, the key point was to make them light, breathable, flexible while still delivering great protection on the knee area. The chassis development has been validated by Loic Bruni and his team mates during the 2015/2016 World Cup downhill season.

The result is a perfect, low profile, soft and extremely pedal friendly knee pad which weights only 346g per pair in size medium.

The Rage knee is the pad of choice for Kyle Strait and Tomas Lemoine who are always looking for maximum protection and ultimate freedom of movement.

KNEE **346g (M)** KNEE/SHIN **366g (M)**

S, M, L, XL

KEY BENEFITS



PROTECTION EXTRAS

- + Internal flexible protection cap with high abrasion resistance outer.
- + Added protection to the upper knee area.
- + Side padding from perforated EVA bio-foam.

SECURING FEATURES

- + Low profile hook and loop to secures the pads in place.
- + Upper and lower elastic with Silicon printing. Keeps the pad in place when riding
- + Strap tunnel prevents the strap from moving.

CHASSIS DESIGN

- + Perforated EVA bio-foam sandwiched in mesh for articulation, breathability and side impact protection.
- + Back of knee opening to reduce chafing and improve air flow.
- + Elastic strap over calf to keep the pad in place and close to the leg.
- + Full back open with mesh increases ventilation
- + Upper knee articulation for pedaling efficiency.
- + 173g per pad.
- + Low profile design
- + Easily fits under pants.

PROTECTION



KEY TECHNOLOGIES



LOW PROFILE HOOK AND LOOP

The low profile hook and loop strap connection is a secure way to keep your knee pads on tight and in place. The low profile also means that it doesn't hook onto pants and itself like regular hook and loop.



PADLOCK CONNECTION SYSTEM Our own designed technology that inner-connects protection pieces so your pads won't migrate. The core of our system is the Evo Jackets and Evo Shorts that can snap into our Recon knee and elbow pads.

SIXSIXONE

RAGEHARDKNEEPADS Downhill specific kneepad

External hard cap for the highest level of protection and the ability to slide. Lightweight materials, low profile design and extended coverage on the shin. These were the key points Loic highlighted in our early conversations when starting to work on the development of this pad. Add to this a lot of sketching on his part and some meetings with our product team regarding his specific requirements and the project was launched.

Developed by 2015 Downhill World Champion Loic Bruni


Loic and his team mates, Loris and Finn, tested the pads during the 2015 Downhill Worldcup season, which provided us great "real life" field testing at the highest level of competition.

The rest is History: In September 2015, Loic took the win at the Downhill World Championships in Andorra wearing the Rage Hard knee pads that had just been launched to the public at the beginning of the month.

> KNEE 366g (M) KNEE/SHIN 386g (M)



S, M, L, XL









HARDCAP

+ Plastic external knee cap for added protection and to deflect impacts. Allows the pad to "slide" at high speed, reducing the force of the impact + Perforated EVA bio-foam sandwiched in mesh for articulation, breathability and side impact protection.

PROTECTION EXTRAS

- + Internal flexible protection cap with high abrasion resistance outer.
- + Added protection to the upper knee area + Side padding from perforated EVA bio-foam
 - + Upper knee articulation for pedaling efficiency.

SECURING FEATURES

- + Low profile hook and loop to secures the pads in place.
- + Upper and lower elastic with Silicon printing. Keeps the pad in place when riding
- + Strap tunnel prevents the strap from moving.

CHASSIS DESIGN

- + Back of knee opening to reduce chafing and improve air flow.
- + Elastic strap over calf to keep the pad in place and close to the leg.
- + Full back open with mesh increases ventilation
- + Low profile design.
- + Easily fits under pants.
- + Available in "knee-shin" version for the riders looking for added protection of the shin area.







KEY TECHNOLOGIES



LOW PROFILE HOOK AND LOOP The low profile hook and loop strap connection is a secure way to keep your knee pads on tight and in place. The low profile also means that it doesn't hook onto pants and itself like regular hook and loop.



PADLOCK CONNECTION SYSTEM Our own designed technology that inner-connects protection pieces so your pads won't migrate. The core of our system is the Evo Jackets and Evo Shorts that can snap into our Recon knee and elbow pads.

SIX SIXONE

RECONPADS The ultimate Trail and All-Mountain knee pad

The Recon knee pad was specifically designed for Trail and All-Mountain riders looking for minimalist protection that will provide them the protection they need, while not compromising on comfort and flexibility.

We created these pads to be ultra-light and technical so that you can wear them on every ride. No need to put these in your bag on the climbs, the Recon is comfortable enough to wear all the time.

We designed the Recon to become an essential part of your riding kit, just like your helmet or your gloves.

The best weight to protection ratio of any pad on the market

When riding up and down trails, you can't decide when you need to be protected. The best option is to be protected at all times. With the Recon, this is possible. The Recon Pads are also available as elbow pads.

> KNEE 72gm (L) ELBOW 70gm (L)

S. M. L. XL

KEY BENEFITS



MODERN ALL-MOUNTAIN SPECIFIC DESIGN

- + Silicon print on both entries of the chassis helps protection stays in place when riding
- + Elastic on calf keeps the lower portion of the pad in place while pedaling

GREAT COMFORT FOR BEST PEDALING EFFICIENCY

- + Slide-on specific chassis. Mesh and open back design for decreased weight and maximum ventilation. No straps to adjust or add weight. Single rear calf band holds the lower portion of the pad in place
- + Open chassis with mesh; breathable, pedal friendly, lightweight
- + Designed specifically for bicycle usage, specific area covered - Specifically designed for mountain biking
- Pedal friendly with multiple flex channels
- Side coverage to protect from frame impacts
- Upper shin coverage

GREAT PROTECTION

- + Thin XRD® material provides great impact protection, outstanding flexibility and the ability to absorb repeated impacts
- + Protection part designed by 661. Specifically designed for mountain biking to be pedal friendly with multiple flex channels. Contains side coverage to protect from frame impacts as well as upper shin coverage
- + Lightweight + Slim design, no bulk.


PROTECTION





KNEE CARRY FORWARD

ELBOW CARRY FORM



Our own designed technology that inner-connects protection pieces so your pads won't migrate. The core of our system is the Evo Jackets and Evo Shorts that can snap into our Recon knee and elbow pads.

SIX SIXONE



RAGE KNEE/SHIN:

- Brand new low profile chassis that protects from the knee down to the ankle
- PADLOCK connection system attaches to the Evo shorts to keep the pads in place
- Internal flexible knee impact cap covered by kevlar
- Stretch mesh sandwiches dense perforated impact EVA on the inside and outside of knee and shin
- Internal silicon printing on top and bottom elastic and in knee pocket area holds the pads in place
- •CE 1621:1
- Sizes S-XL





RAGE KNEE:

- Brand new low profile chassis that has a larger knee protection area
- PADLOCK connection system attaches to the Evo shorts to keep the pads in place
- Internal flexible knee impact cap covered by kevlar
- Stretch mesh sandwiches dense perforated impact EVA on the inside & outside of knee
- Rear of pad is breathable stretch mesh
- Internal silicon printing on top and bottom elastic and in knee pocket area holds the pads in place
- CE 1621:1
- Sizes S-XL



BLACK CARRY FORWARD

PROTECTION





EVO KNEE:

- Improved sizing and more pre-curving this year for a dramatic fit improvement
- D30 knee insert behind tough kevlar material is CE 1621:1 rated
- PADLOCK connection system attaches to Evo shorts
- Reflective icon badging will glow at night and in pictures
- Hook and loop closure

• Sizes S-XL



BLACK CARRY FORWAR







- Improved sizing and more pre-curving this year for a dramatic fit improvement
- D30 elbow insert behind tough kevlar material is CE 1621:1 rated
- PADLOCK connection system attaches to Evo SS Jacket
- Reflective icon badging will glow at night and in pictures
- ·Hook and loop closure
- Sizes S-XL







SIX SIXONE

PADLOCK



BLACK CARRY FORWARD

RAGEHARD KNEE/SHIN:

- Brand new low profile chassis that protects from the knee down to the ankle
- PADLOCK connection system attaches to the Evo shorts to keep the pads in place
- Internal flexible knee impact cap covered in kevlar with hard cap sewn over top to deflect and help slide in a crash
- Stretch mesh sandwiches dense perforated impact EVA on the inside, outside of knee and shin
- , Rear of pad is breathable stretch mesh
- Internal silicon printing on top and bottom elastic and in knee pocket area
- •Back of calf elastic and hook and loop closures assist in keeping the pads in place
- •CE 1621:1
- Sizes S-XL







BLACK CARRY FORWARD

RAGEHARD KNEE:

- Brand new low profile chassis that has a larger knee protection area
- PADLOCK connection system attaches to the Evo shorts to keep the pads in place
- Internal flexible knee impact cap covered in kevlar with hard cap sewn over top to deflect and help slide in a crash
- Stretch mesh sandwiches dense perforated impact EVA on the inside, outside of knee
- , Rear of pad is breathable stretch mesh
- Internal silicon printing on top and bottom elastic and in knee pocket area
- Back of calf elastic and hook and loop closures assist in keeping the pads in place
- •CE 1621:1
- Sizes S-XL



PADLOCK

RAGE ELBOW:

- Brand new low profile chassis allows maximum arm flexibility
- Internal hard cap below stretch kevlar protects and deflects elbow and forearm impacts
- PADLOCK connection system attaches to the Evo SS Jacket to keep the pads in place
- Stretch mesh sandwiches dense perforated impact EVA on the inside and outside of the elbow
- $\ensuremath{\cdot}$ Internal silicon printing with two elastic straps hold the pads in place
- •CE 1621:1

• Sizes S-XL





SIX SIXONE



- Brand new chassis
- Fits and works in conjunction with Comp AM Shin
- Internal flex tech rubber knee protection is comfortable and articulates with you
- Pre-curved chassis with abrasion resistance and durable ballistic nylon
- , Stays secure with hook and loop closures
- •CE 1621:1
- Sizes S-XL





COMPAM ELBOW:

- Brand new chassis
- Internal flex tech rubber elbow protection is comfortable and articulates with you
- Maximum pre-curved chassis to help eliminate bunching with abrasion resistance and durable ballistic nylon
- Stays secure with hook and loop bicep strap
- •CE 1621:1
- Sizes S-XL





SIXSIXONE

FILTER SPDSHOES The evolution of the original SPD, "skate-styled" bike shoe.

The new Filter SPD shoe was designed to provide comfort and performance in a casual package.

A softer rubber compound on the outsole provides better grip when unclipped and when walking. Stiff enough for great power transfer

with just enough flex to be comfortable on long descents and in technical terrain.

Great protection around the ankle and at the toe box for aggressive riding.

Ergonomically shaped heel cup keeps your foot in place for maximum stability without having to over tighten your laces. Casual skate inspired look stays true to the Filter Shoe heritage.

Any rider looking for a great durable shoe. Stiff enough to deliver power in each pedal stroke, yet comfortable when walking or hiking your bike without slipping and sliding around.

KEY BENEFITS



STRENGTH IN THE RIGHT AREAS + Wide toe box fits all foot shapes and provides room for expansion

+ Reinforced custom molded toe box for maximum protection on aggressive rides in rough terrain



ASSYMETRICAL CONSTRUCTION

+ Softer foam used around the heel cup for increased comfort + Ergonomically shaped and padded heel cup keeps your foot in place

- while pedaling, without having to over tighten your laces + Asymmetrical heel cup area with raised inner ankle protection prevents
- the ankle from hitting the chainstay and crankarm





SOLE OF THE SHOE

- + New rubber compound on outsole to provide increased grip in unclipped situations
- + Internal nylon shank adds stiffness for maximum pedaling efficiency + Flexible sole where necessary for increased comfort on long descents and technical parts of the trail



KEEPING IT TIGHT

- + Cushioned tongue prevents pressure points when tightening laces
 + Breathable mesh on tongue and strategic vent panels to keep feet dry
 + Power strap allows you to cinch down the shoe as well as hold the laces
- in place

SPD **482gm/shoe (10)**

6, 7, 8, 8.5, 9, 9.5, 10, 11, 12 and 13





The Filter Flat shoe was designed to provide comfort and performance in a casual package.

A softer rubber compound on the outsole provides great grip when walking. Stiff enough for great power transfer good flex to grip the pedals.

Great protection around the ankle and at the toe box for aggressive riding.

Ergonomically shaped heel cup keeps your foot in place for maximum stability without having to over tighten your laces. Casual skate inspired look stays true to the Filter Shoe heritage.

Any rider looking for a great durable shoe. Stiff enough to handle big landings yet flexible enough to feel the pedals and allow needed freedom of movement.





+ Wide toe box fits all foot shapes and provides room for expansion + Reinforced custom molded toe box for maximum protection on aggressive rides in rough terrain



SOLE OF THE SHOE

KEEPING IT TIGHT

+ Softer foam used around the heel cup for increased comfort

+ New rubber compound on outsole to provide maximum grip

+ Great combo between flexibility and stiffness

- + Ergonomically shaped and padded heel cup keeps your foot in place while pedaling, without having to over tighten your laces
- + Asymmetrical heel cup area with raised inner ankle protection prevents the ankle from hitting the chainstay and crankarm





FLAT **438gm/shoe (10)**

6, 7, 8, 8.5, 9, 9.5, 10, 11, 12 and 13

+ Cushioned tongue prevents pressure points when tightening laces + Breathable mesh on tongue and strategic vent panels to keep feet dry

66







AVAILABLE COLORS



BLACK FLAT



GRAY FLAT







EVOGLOVES:

- · Comfortable and breathable construction from multiple panel specific materials
- Pre-curved D3O® knuckle piece for maximum mobility and impact resistance
- Additional abrasion resistance from direct inject knuckle embellishments
- Increased comfort and durability from Clarino® palm
- · Enhanced feel and control from silicone printed finger tips
- Micro-fibre thumb sweat wipe
- Hook and loop wrist closure tab for secure customizable fit
- Sizes XS-XXL



66



EVO GLOVE



BLACK

RAGE GLOVES:

- Comfortable and functional construction with multiple, panel-specific materials
- Additional impact resistance from Airprene knuckle and direct inject embellishments
- Increased venting from perforated palm and mesh back of hand panel
- Increased strength and durability from double layer palm overlay
- Enhanced grip and control with silicone print on finger tips
- · Secure fit with hook and loop wrist closure
- Micro-fibre thumb
- Sizes XS-XXL









CARRY OVER GRAY





CARRY OVER BLACK & WHITE



CARRY OVER TROPICS

RAJI GLOVES:

- Lightweight, ventilated construction with stretch twill top of hand mesh back of hand
- Increased breathability with perforated single layer palm
- Enhanced grip and control with silicone printed fingertips
- Additional venting and comfort from stretch mesh finger gussets
- Stretch twill hook and loop closure strap for secure fit and reduced weight
- Sizes XS-XXL





RAJI GLOVE







COMP GLOVES:

- Reduced bulk and weight from Spandura® back of hand and cuffless construction
- Enhanced feel from single layer synthetic leather palm
- Increased control from silicone printed finger tips
- Mesh finger side panels for increased ventilation
- Index finger and thumb feature touchscreen compatible silicone ink
- Sizes XS-XXL



RED



TRIPPY

YOUTH COMPGLOVES:

- , Reduced bulk and weight from Spandura $\ensuremath{\mathbb{B}}$ back of hand and cuffless construction
- Enhanced feel from single layer synthetic leather palm
- Increased control from silicone printed finger tips
- Mesh finger side panels for increased ventilation
- Sizes XS-L



COMP GLOVE







51X SIXONE



BLACK CARRY FORWARD

YOUTH Compam KNEE:

- Brand new chassis
- Fits and works in conjunction with Comp AM Shin
- Internal flex tech rubber knee protection is comfortable and articulates with you
- Pre-curved chassis with abrasion resistance and durable ballistic nylon
- Stays secure with hook and loop closures
- •CE 1621:1
- OSFA



YOUTH COMPAM ELBOW:

- Brand new chassis
- Internal flex tech rubber elbow protection is comfortable and articulates with you
- Maximum pre-curved chassis to help eliminate bunching with abrasion resistance and durable ballistic nylon
- · Stays secure with hook and loop bicep strap
- •CE 1621:1
- OSFA





BLACK CARRY FORWARD



YOUTH COMPPRESSURE SUIT:

- Durable protection with EVA caps in the shoulder, elbow and back
- Articulating back armor aids in mobility
- •Bio-foam chest and under armor areas
- Elastic straps hold protection in place
- Full front zip
- Lightweight moisture wicking open mesh chassis is breathable
- •CE 1621:1
- Sizes YM-YL





BLACK CARRY FORWARD

YOUTH RAGE KNEE:

- Brand new low profile chassis that has a larger knee protection area
- , Internal flexible knee impact cap covered by kevlar
- Stretch mesh sandwiches dense perforated impact EVA on the inside, outside of knee

- Rear of pad is breathable stretch mesh
- Internal Silicon printing on top and bottom elastic and in knee pocket area

• OSFA





BLACK

STANDARD SNAPBACK:

Novelty Trucker
 OSFA



HEATHER GRAY

RIDEFAST ZIPHOODIE:

Hooded Zip Up fleece with screen printed logos

Kangaroo front pocket

· Custom SixSixOne label package

CASUAL



NUMERIC TEE:

- Premium tee with custom logo graphics
- ·Custom SixSixOne label package
- Sizes S-XXL



HEATHER GRAY

TROPICS TEE:

- Premium tee with custom logo graphics
- Custom SixSixOne label package
- Sizes S-XXL



COMP PRESSURE SUIT:

- Durable protection with EVA caps in the shoulder, elbow and back
- Articulating back armor aids in mobility
- Bio-foam chest and under armor areas
- · Elastic straps hold protection in place
- Full front zip
- Lightweight moisture wicking open mesh chassis is breathable
- →CE 1621:1
- Sizes S-XL





RESET HELMET

- ·Super Lightweight ABS shell
- Large angular vents increase cold air intake and heat exhaust flow through
- Large sculpted eyeport for great vision and goggle fitment
- Complies to standards: CPSC, CE: 1078, AS/ NZS 2064
- , Sizes XXS-XXL



COMP KNEE:

- Maximum knee and shin protection with polypropylene external shells
- , Internal EVA foam with mesh is soft and comfortable
- Great fit and adjustment through asymmetrical design and elastic straps
- →CE 1621:1
- Sizes S-L



RENTAL



COMP ELBOW:

- Maximum elbow and forearm protection with polypropylene external shells
- Internal EVA foam with mesh is soft and comfortable
- Great fit and adjustment through asymmetrical design and elastic straps
- •CE 1621:1
- Sizes S-L





WHITE CARRY FORWARD

2017/18 SIZING CHART



FULL FACE - RESET (CIRCUMFERENCE)

	XXS	XS	S	М	L	XL	XXL
(CM)	49 - 51	52 - 54	55 - 56	57 - 59	60 - 61	62 - 63	64 -65



OPEN FACE HELMET - EVO AM (CIRCUMFERENCE)

	XS / S	M/L	XL / XXL
(CM)	52 - 56	57 - 59	60 - 62



OPEN FACE HELMET - RECON (CIRCUMFERENCE)

	S / M	L / XL
(CM)	55 - 59	59 - 61



FULL FACE - COMP (CIRCUMFERENCE)

	XS	S	М	L	XL
(CM)	52 - 54	55 - 56	57 - 59	59 - 60	60 -62



BODY - EVO LS / SS / SUB GEAR / PROTECTION SUITS (CIRCUMFERENCE)

(CM)	S	М	L	XL	XXL
CHEST	89 - 94	96 - 101	104 - 109	112-117	112 - 127
WAIST	68 - 74	74 - 79	79 - 84	84 - 89	89 - 94



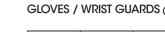
BODY - CORESAVER (CIRCUMFERENCE)


(CM)	YTH	S/M	L/XL	XXL
CHEST	74 - 81	89 - 101	104 - 117	122 - 127
WAIST	59 - 69	69 - 79	79 - 89	89 - 94



EVO SHORTS (WAIST SIZE)

	S	М	L	XL
WAIST OPENING (Inch)	23-28	25-30	27-32	28-36
WAIST OPENING (CM)	58-71	58-76	68-81	71-91









(CM) TOP OPENING (width) BOTTOM OPENING (width)

ELBOW PADS - RAGE (HARD ELE

(CM)	Ι
TOP OPENING (width)	
BOTTOM OPENING (width)	

ELBOW PADS - COMP (WIDTH AS

(CM)
TOP OPENING (width)
BOTTOM OPENING (width)



(CM)
TOP OPENING (width)
BOTTOM OPENING (width)

SHIN PADS - COMP (WIDTH AS FLA



(CM) LENGTH UPPER WIDTH (width) BOTTOM WIDTH (width)

SIZE CHART

66

DS (WIDTH OF PALM)	
--------------------	--

10.8 11.2 11.6 12	М	L	XL	XXL
	10.8	11.2	11.6	12

L

13.5

11

L.

14.5 - 16.5

11.5 - 12

L

14

11

L

31-36

28-33

L

31

42

31

XL

14

11.5

XL

15 - 17

12 - 12.5

XL

14.5

11.5

XL

36-41

33-38

XL

32

43

32

TH AS	FLAT)	

۱)

1)

۱)

1)

S FLAT)

S FLAT)

H AS FLAT)

S

12.5

10

S

13.5 - 15.5

10.5 - 11

S

13

10

S

21-26

18-23

S

29

40

29

Μ	L	XL	XXL
10.8	11.2	11.6	12

Μ

13

10.5

D ELBOW / HARD AIR) (WIDTH AS FLAT)

Μ

14 - 16

11 - 11.5

Μ

13.5

10.5

Μ

26-31

23-28

Μ

30

41

30

(CM)	S	М	L	XL
LENGTH	32	33	34	35
TOP OPENING (width)	14.5	15	15.5	16
BOTTOM OPENING (width)	11.5	12	12.5	13

KNEE PADS - RECON (WIDTH AS FLAT)

L XL (CM) S Μ 44 LENGTH 41 42 43 TOP OPENING (width) 18.5 19 19.5 20 BOTTOM OPENING (width) 10.5 11 11.5 12

KNEE PADS - RAGE (HARD) KNEE SHIN (WIDTH AS FLAT)

KNEE PADS - RAGE KNEE & RAGE HARDSHELL (WIDTH AS FLAT)

(CM)	S	М	L	XL
LENGTH	47	48	49	50
TOP OPENING (width)	18.5	19	19.5	20
BOTTOM OPENING (width)	10.5	11	11.5	12

KNEE PADS - EVO, EXO KNEE SHIN (WIDTH AS FLAT)

(CM)	S	М	L	XL
TOP OPENING (width)	38-43	43-48	48- 53	53-56
BOTTOM OPENING (width)	31-36	36-40	41-46	46-51

KNEE PADS - COMP (WIDTH AS FLAT)

(CM)	S	М	L	XL
LENGTH	32.5	33.5	34.5	35.5
TOP OPENING (width)	17.5	18	18.5	19
BOTTOM OPENING (width)	14	14.5	15	15.5

ANKLE SUPPORT (EURO SHOE SIZE)

h		S	М	L
	EU- SIZE	38 - 40.5	40.5 - 43	43 - 46

NOTES;

The following measurements are provided strictly as a guide for suggested sizing - for Protection - all sizing based on flat width of pad. We recommend trying on all gear to ensure the correct fit and optimal protection.

Please note - All RAGE & RECON pads size up relatively small and require a process of "bedding in" to get the perfect fit, Pads should feel tight for the first few rides but then stretch and settle for the perfect fit.







